

Papyrus&co Installation

- Eclipse Update site
 - Release
 - Installation
 - Known issues
- Home made solution: Additional components
 - Release
 - Installation
 - Known issues
- Standard solution: Eclipse Market place
 - Release
 - Installation
 - Papyrus in Market place



Component release to Eclipse Update site

- Standard process release
 - Set the version
 - Populate the changelog
 - Build the update site with integration (Papyrus HIPP)
- Deploy the update site
 - Use a custom HIPP job (ex: <u>https://hudson.eclipse.org/papyrus/view/Sysml/job/sysml-component-deploy-eclipse/</u>)
 - To deploy to <u>http://download.eclipse.org/modeling/mdt/papyrus/components/sysml14/oxygen</u>



Component installation from Papyrus Update Site

• Url described from Papyrus Official Website:

• Papyrus Oxygen:

http://download.eclipse.org/modeling/mdt/papyrus/updates/releases/oxyge

<u>n/</u>

Name	Version
▲ □ □ Papyrus	
Papyrus for UML	3.1.0.201709130748
Papyrus for UML Developer Resources	3.1.0.201709130748
Papyrus Examples	
Papyrus Examples (Incubation)	0.0.1.201709130748
Papyrus Examples (Incubation) Developer Resources	0.0.1.201709130748
△ □ □ Papyrus Toolsmiths	
Papyrus for Toolsmiths	1.0.0.201709130748
Papyrus for Toolsmiths Developer Resources	1.0.0.201709130748

 Papyrus SysML 1.4 Oxygen: http://download.eclipse.org/modeling/mdt/papyrus/components/sysml14/oxygen/



Papyrus Update site known issue

- Additional components missing in Papyrus oxygen update site
 - Absent from http://download.eclipse.org/modeling/mdt/papyrus/updates/releases/oxyge n/
 - Easy solution:
 - Get ssh access
 - Manually modify composite update site
- Papyrus developer plugins missing from update site



Release a Papyrus Additional component

- Release process:
 - Release the update site
 - Add the url in papyrus-extra.xmi
 - Push/Merge a patch on Gerrit Papyrus Website
- Technical solution
 - Custom code org.eclipse.papyrus\plugins\infra\discovery\org.eclipse.papyrus.infra.discovery(.ui, ui.menu)
 - Point to an URL (in papyrus website)
 - Get the xmi file (https://eclipse.org/papyrus/downloads/discovery/oxygen/papyrus-extra.xmi)



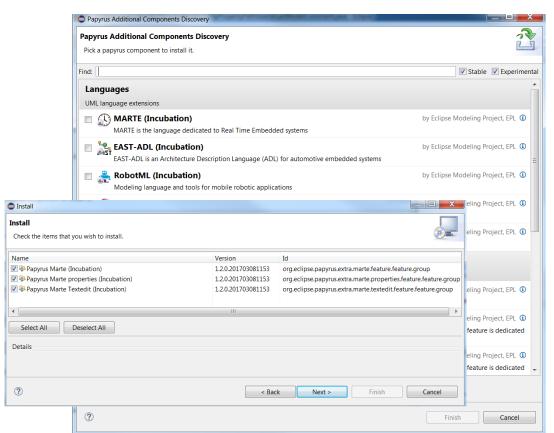
Install a Papyrus Additional component

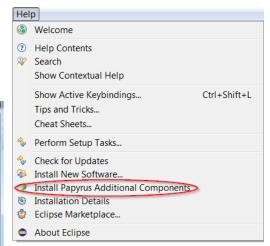
Select Help> Install Papyrus Additional Components

Chose Marte

Usual update install



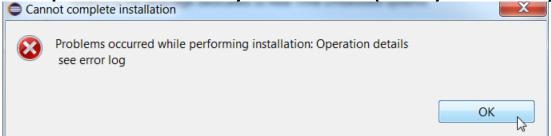




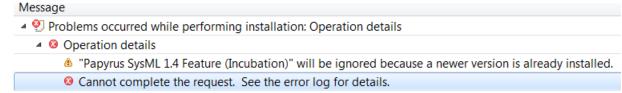
Some of Additional components known issues

Try to install a component already installed (ex SysML 1.4)

• Error popup



Explanation only present in error log

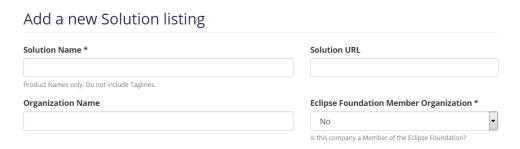


- Same problem when
 - The current platform is missing a dependency
 - The component is incompatible with the platform
- A lot of manual operation for release/communication
- All issues <u>https://bugs.eclipse.org/bugs/buglist.cgi?list_id=16814250&product=Papyrus&short_desc=discovery&short_desc_type=allwordssubstr_</u>

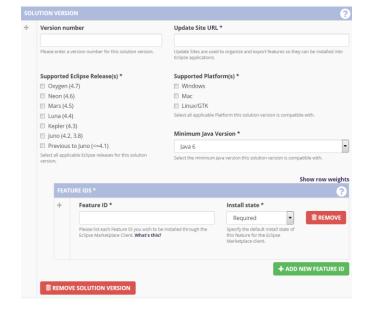


Release in Eclipse Market Place

- Release the update site
- Use a simple form to release in Eclipse Market
 - https://marketplace.eclipse.org/node/add/resource



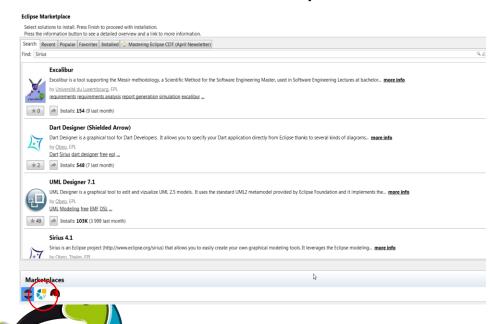
• 24h later... it's available in the market

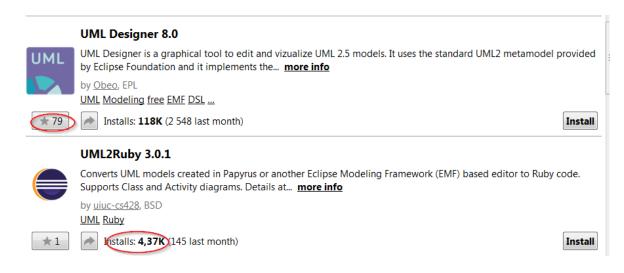




Installation from Eclipse Market Place

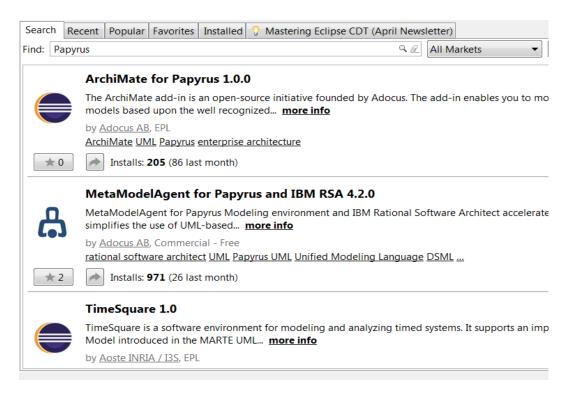
- https://marketplace.eclipse.org/marketplace-client-intro
- https://marketplace.eclipse.org/
- Standard (documented) installation process
- Metrics: Favorite, Number of installations





Papyrus in Market Place

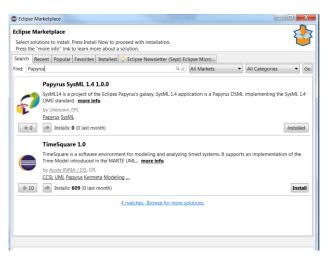
- Papyrus already present ?
 - ... but only partner
 - ... not for UML and SysML
- A lot more
 - Visibility
 - Monthly metrics
 - Favorite

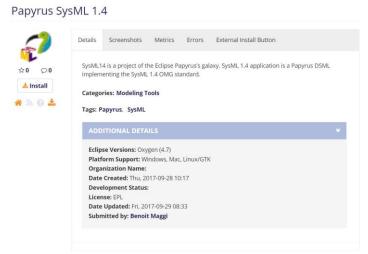




Usual SysML 1.4 experimentation

• https://marketplace.eclipse.org/content/papyrus-sysml-14





 No communication for the moment, still some installations during the weekend

Date

Work in progress:

• Improve icon, description

Feedback welcome



Installs

Ranking

Clickthroughs

Next steps

- Update Site
 - Fix Composite update site (easy with ssh access)
 - Allow access to more committers
- Additional Papyrus Components
 - Keep it for oxygen train
 - Announce the deprecation in papyrus-dev
 - Remove it from Papyrus Photon sources in one month
- Market Place
 - Add Papyrus
 - Add Papyrus extra/components

